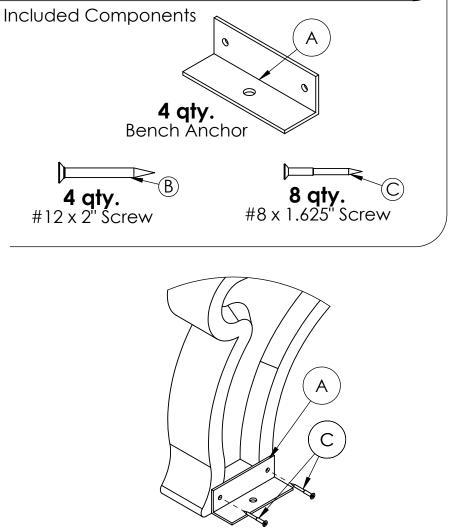
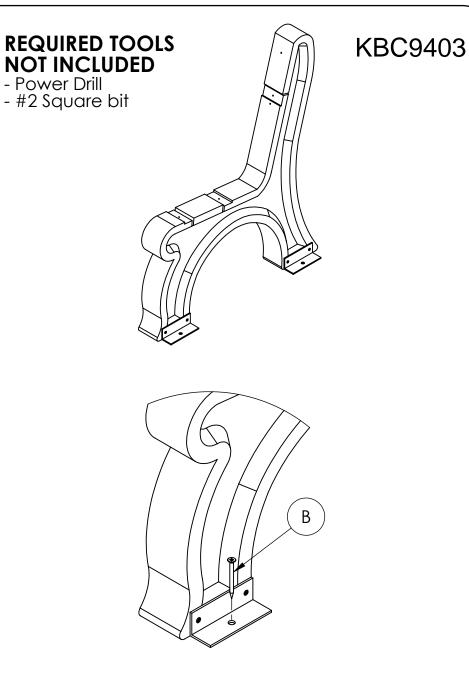
BENCH ANCHOR KIT INSTRUCTIONS WOOD OR NON-CONCRETE



Step A

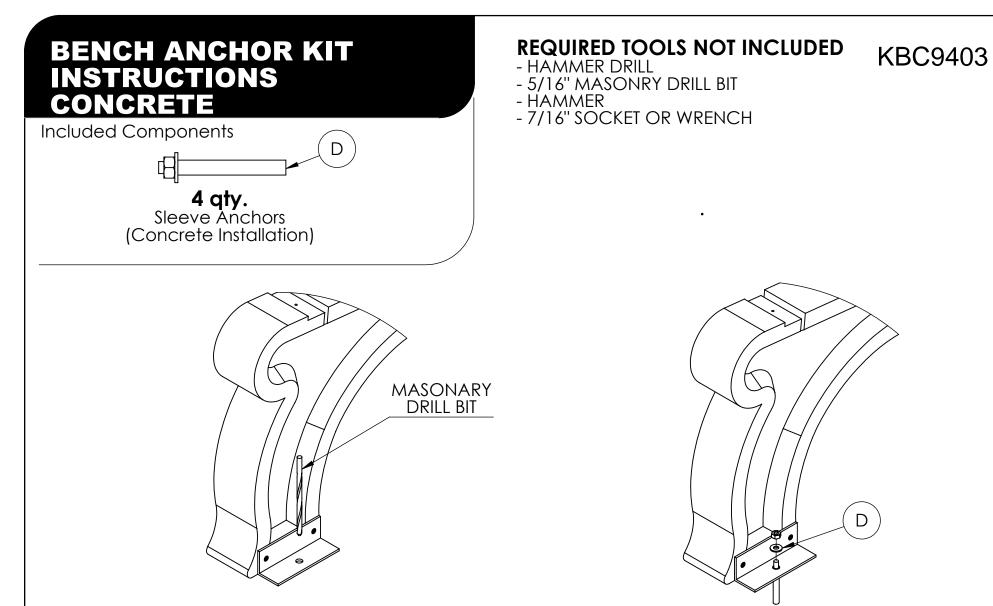
Position bench with anchor (A) in place. Mark position of anchors on bench leg and mounting surface. Screw 1-5/8" screws (B) into bench leg.



Step B Screw 2" screws (C) into mounting surface.

OF 2

1



Step C

Using a hammer drill and 5/16" masonry bit, drill a hole for each bench anchor in the concrete.

Step D

Insert a sleeve anchor into the hole. You may need to tap the anchor down with a hammer to seat the bolt. Tighten the nut to engage the anchor mechanism. If desired, the exposed threads can be cut off when tight.